



Presenters



Elizabeth Twombly, M.S.ASQ Author and Trainer



Amy Clause


Marketing Manager

Brookes Publishing

© 2020 Paul H. Brookes Publishing Co., Inc. All rights reserve

Scope of Webinar

- Navigating our current environment for screening
- Focusing on ASQ:SE-2 administration
 - Note: Find the webinar for ASQ-3 virtual screening available at bpub.fyi/ASQ3-Virt-Env-Webinar



© 2020 Paul H. Brookes Publishing Co., Inc. All rights reserved.

5

Focused Objectives for Today


- Recognize the challenges and opportunities for implementing screening during the health crisis
- Identify options to access ASQ:SE-2 questionnaires and tools available to score and document results and follow-up
- Describe considerations and resources for remote delivery of screening to families during the health crisis



ASQ:SE-2—Key Features

- Examines social-competence and problem behaviors
- High scores indicate concerns
- Behavior interpreted through caregiver's lens
- Not unusual for results to vary between caregivers—no right/wrong reports

Identifies behaviors of concern for follow-up



© 2020 Paul H. Brookes Publishing Co., Inc. All rights reserved.

7

Challenges & Opportunities

Social distancing

Poor connectivity

Device limitations

Stress



Family empowerment

Professional support within boundaries

Social-emotional well-being focus during crisis

© 2020 Paul H. Brookes Publishing Co., Inc. All rights reserve





How can I deliver ASQ:SE-2 questionnaires in virtual environments?

© 2020 Paul H. Brookes Publishing Co., Inc. All rights reserved.

9

Questionnaire Delivery: Online

- ASQ Online: Secure, subscription-based system with data management, online questionnaire completion, and reporting
- ASQ Family Access: Allows parents to view, print, and complete questionnaires at secure website
- Programs email the link to parents or add a link on their program website



© 2020 Paul H. Brookes Publishing Co., Inc. All rights reserved

Questionnaire Delivery: Online

Learn more about ASQ Online bpub.fyi/ASQOnline

Join us for a free demo bpub.fyi/ASQOnline-Demo





© 2020 Paul H. Brookes Publishing Co., Inc. All rights reserve

11

Interactive Video Conferencing (IVC) Screening

Option 1

- Parent completes ASQ:SE-2 using Family Access in advance of visit
- Professional and parent view results together through screen share

Option 2

- Parent views questionnaire using Family Access
- Parent answers questions verbally and professional records answers in ASQ Online



Questionnaire Delivery: Text

- Special Release of ASQ:SE-2 questionnaires in JPEG format; one image per questionnaire page
- Images can be texted to parents who don't have internet access
- For interview, not completion—may be used to support virtual one-on-one parent conferences by direct service providers
- Images can be used by professionals who don't currently have access to program's ASQ:SE-2 box, files, or ASQ Online


e providers

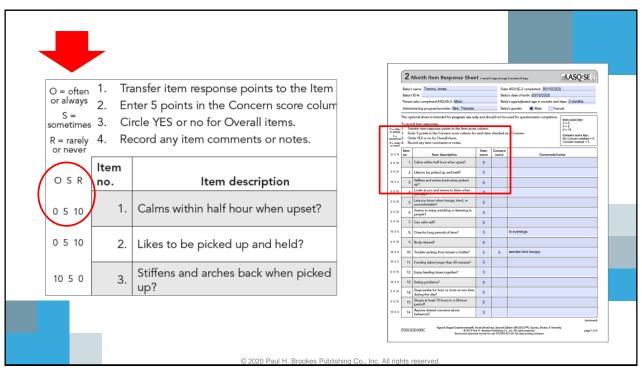
essionals who to program's

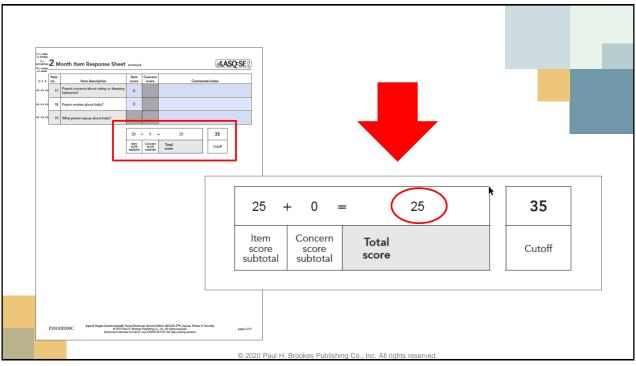
Online

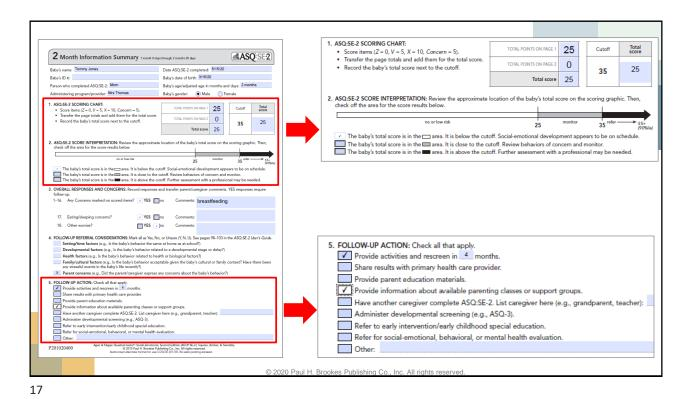
© 2020 Paul H. Brookes Publishing Co., Inc. All rights reserve

13









Interactive Video Conferencing

(IVC) Screening

 Professional sends images of questionnaire prior to meeting

Parent can review items prior to the video meeting; they can record answers on scrap paper

 Parent and professional discuss items during IVC

 Professional records parent responses on paper or via fillable Item Response Sheet



© 2020 Paul H. Brookes Publishing Co., Inc. All rights reserved

Telecommunication Screening

- Professional sends images of questionnaire prior to meeting
- Parent can review items prior to phone meeting; they can record answers on scrap paper
- Parents answers items in interview format with professional
- Professional records parent responses on paper, in ASQ Online, or via fillable Item Response Sheet



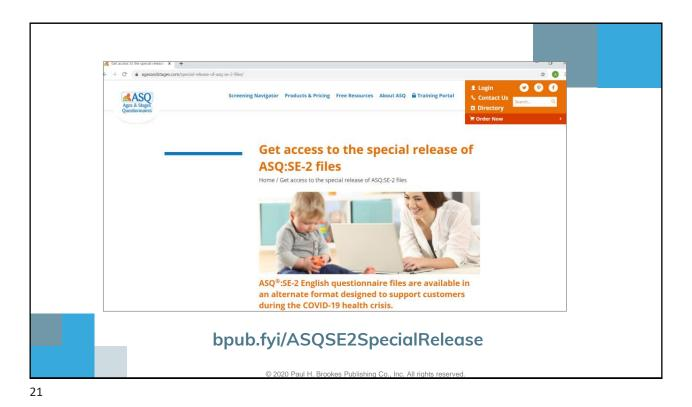
2020 Paul H. Brookes Publishing Co., Inc. All rights reserved.

19

Access to Special Release

- Program administrators can apply for access to the special release
- This alternative format is authorized for use through September 1, 2020







Break Down Steps for a Virtual Environment

- 1. Prepare parent for screening
- 2. Introduce screening and ASQ:SE-2
- 3. Support administration
- 4. Document parent responses
- 5. Score and share results
- 6. Support follow-up



© 2020 Paul H. Brookes Publishing Co., Inc. All rights reserved.

23

Virtual Screening: 1. Prepare parent for screening

Close to target screening date, reach out and send materials using the method the parent

ASQ:SE-2 Parent Guide

- Correct ASQ:SE-2 questionnaire for child's age
- Options for sharing:

prefers:

- Mail paper questionnaire
- Email guide with Family Access URL (and instructions to access or print questionnaire)
- Text JPEG images of questionnaire pages and guide



Virtual Screening:

2. Introduce screening and ASQ:SE-2

Close to or on target screening date (TSD), review with the parent:

- ASQ:SE-2 Parent Guide
 - What is Screening & Why is it Important?
 - □ What is ASQ:SE-2?
- How can I support you to complete ASQ:SE-2?



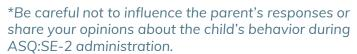


Virtual Screening:

3. Support administration

On target screening date, go through ASQ:SE-2 together:

- Parent may complete ASQ:SE-2 independently
- Parent and provider complete ASQ:SE-2 in an interview format*
- Ask for more information about any items of concern as appropriate: "Can you tell me more about ?"







Virtual Screening: 4. Document parent responses

During the virtual screening, record parent responses:

- Use ASQ Online
- Use a paper copy of ASQ:SE-2
- Use a paper master of ASQ:SE-2 with plastic sleeves and a dry-erase marker
- Use Special Release fillable ASQ:SE-2 Item Response Sheet (also totals scores!)
- Score and chart as required after the virtual screening conference/call



© 2020 Paul H. Brookes Publishing Co., Inc. All rights reserved.

27

Virtual Screening:

5. Score ASQ:SE-2 and Share Results

Within 1 week of target screening date, discuss results with parent:

- Begin the meeting by celebrating the child
- Review completed ASQ:SE-2
 - Discuss child's strengths (items scored as 0 points)
 - Discuss items scored as 10 or 15 points
 - Discuss concerns noted in the Overall section
- Discuss results (on-schedule, monitor, referral area)—record on the Information Summary sheet



Virtual Screening: 6. Support follow-up

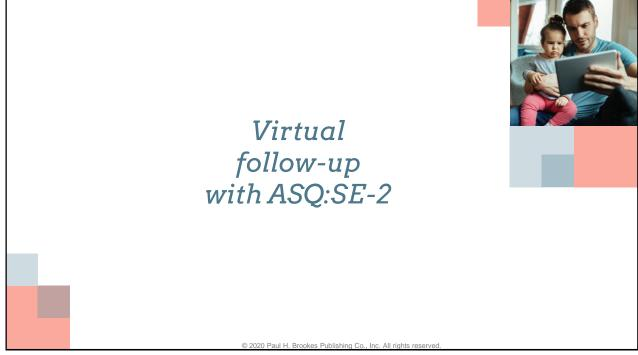
- Parent takes the lead in followup decisions
- Offer follow-up for any concerns identified, regardless of total ASQ:SE-2 score
- Facilitate referrals if safe and available—use professional judgement
- Monitor child's development
- REMEMBER: Screening <u>is</u> a service.

may ho

Follow up may be on-going check-ins and conversations, information and resource sharing, or referrals for further evaluation.

© 2020 Paul H. Brookes Publishing Co. Inc. All rights reserve

29



Provide Follow-Up

Offer follow-up options when ASQ:SE-2 results:

- Are in the monitoring area
 - Pay special attention to "Internalizers"
- For any items scored as 10 or 15 points
- Include any overall parent concerns





Monitor the child's behavior closely with parent and refer to specialist if concerns continue!

© 2020 Paul H. Brookes Publishing Co., Inc. All rights reserved.

31

Provider Role in Follow-up

- Share resources that address parent concerns
 - Offer 1 or 2 resources in a format parent prefers (written, video, text, etc.)
 - Review resources together
 - Demonstrate and/or discuss ideas, strategies
 - Encourage parent to try ideas with child
- Check back in with parents at next visit
 - "How did it go? How did your child respond?"
- Engage in active listening
 - Use strengths-based language
 - Demonstrate sensitivity and offer encouragement

Provider Role in Follow-up

All families need: Practical Support

Obtaining ASQ:SE-2 and follow-up resources

Many families need: Additional Support

- Simplifying information
- Making it relevant to the family and parenting practices

Parenting and emotional support—when challenges arise



© 2020 Paul H. Brookes Publishing Co., Inc. All rights reserved

33

ASQ:SE-2 Learning Activities

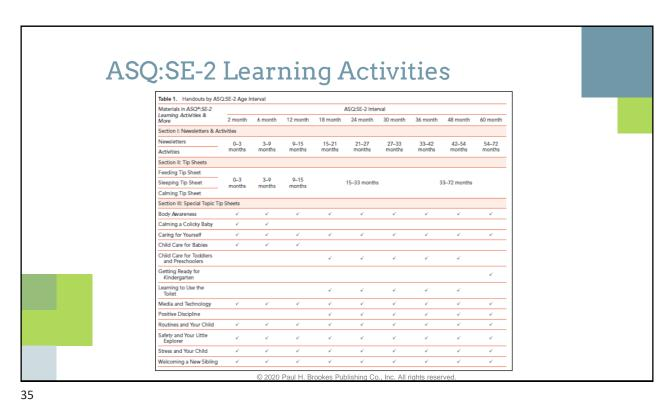
Age-appropriate handouts focused on social-emotional needs:

- Newsletters
- Parent-child activities supporting social-emotional development
- Tip sheets: Feeding, Sleeping, Calming
- Special topic tip sheets

Handouts can be emailed to families



© 2020 Paul H. Brookes Publishing Co., Inc. All rights reserved



ASQ:SE-2 Learning Activities

Resources for Self-Regulation

Age-appropriate newsletters

Age-appropriate activities

Calming tip sheet

Special Topic tip sheets:

Calming a Colicky Baby Caring for Yourself Media and Technology Routines and Your Child Stress and Your Child Positive Discipline



© 2020 Paul H. Brookes Publishing Co., Inc. All rights reserved

A Few Favorite Follow-up Resources



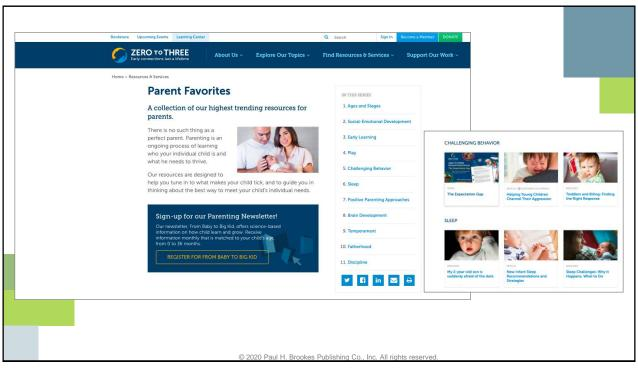


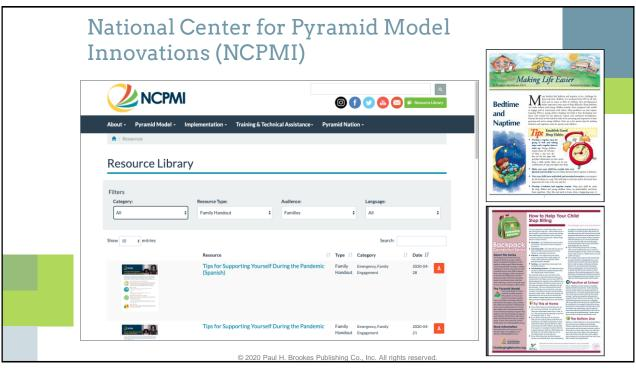



Find free resources: webinars, family engagement materials, tip sheets, podcasts, etc.

© 2020 Paul H. Brookes Publishing Co., Inc. All rights reserved.









Resources for Professionals

Age calculator—calculates child's age/adjusted age
Adjusted scoring calculator—calculates score with omitted items (up to 3 items can be omitted)

Available free on ASQ website or app

Complete Carrier

**Com




- Free, monthly ASQ newsletterSign up atbpub.fyi/ASQ-Newsletter
- www.agesandstages.com






© 2020 Paul H. Brookes Publishing Co., Inc. All rights reserved

43



Certificate

Download a blank certificate at bpub.fyi/ASQSE2-Web-Cert





45





Questions?

Brookes Publishing aclause@brookespublishing.com

© 2020 Paul H. Brookes Publishing Co., Inc. All rights reserve